
Nuclear SNPs reveal link between social and genetic structure in Hawaiian short-finned pilot whales

Social Unit B1

p<0.001

Social Unit G





Amy M. Van Cise^{1, 2,*}, Karen K. Martien², Robin W. Baird³, Erin Oleson⁴, Phillip A. Morin^{2, 1}

(1) Scripps Institution of Oceanography, La Jolla, CA, 92037, USA (2) Southwest Fisheries Science Center, National Marine Fisheries Service, NOAA, La Jolla, CA, 92037, USA (3) Cascadia Research Collective, 218 1/2 4th Ave W , Olympia, WA, 98501, USA

(4) Pacific Islands Fisheries Science Center, National Marine Fisheries Service, NOAA, Honolulu, HI 96818, USA *corresponding author: avancise@gmail.com



Introduction

Short-finned pilot whales

- are highly social cetaceans
- form social groups in Hawai'i that are stable across decades (Figure 1)

We hypothesize that

- social groups are comprised of close relatives
- social behavior is a driver of population structure in the Hawaiian Islands

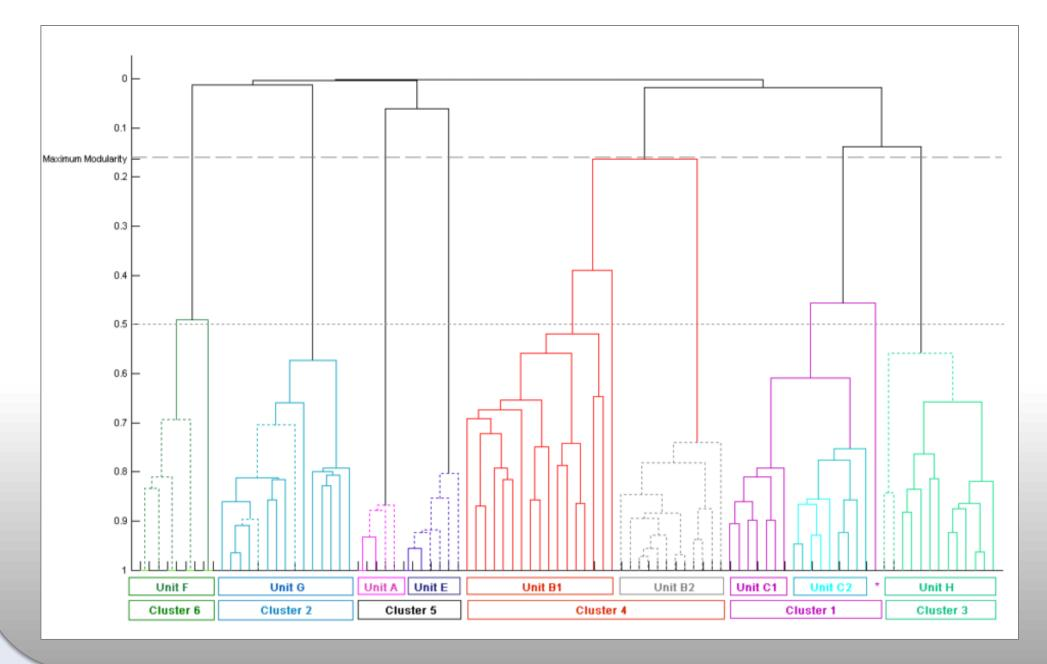


Figure 1. Dendrogram of associations from Mahaffy et al. 2015, showing some of the social units and clusters that exist within the Hawai'i Island population.

Methods

We used capture enrichment and NGS sequencing to genotype 53 nuclear SNPs (nuDNA) from 126 Hawaiian short-finned pilot whales (Figure 3). Sequences were assembled using an assembly pipeline developed at SWFSC, and SNPs were selected manually; only SNPs with coverage for at least 35% of samples were included in the study. Samples with less than 50% SNPs genotyped were removed. Relatedness between social units was analyzed using a maximum likelihood relatedness estimator in the package "Related" for R. Samples were then stratified into clusters of social groups and into island populations, and population structure analyses were performed using the "strataG" package in R. Related individuals were removed from clusters for population structure analysis. Network visualization was completed using the "Network" package in R.



Citation: Van Cise, AM, KK Martien, RW Baird, E Oleson, and PA Morin. 2015. Nuclear SNPs reveal link between social and genetic structure in Hawaiian short-finned pilot whales. Poster presented at the 21st Biennial Conference on the Biology of Marine Mammals, San Francisco, California, December 14-18, 2015



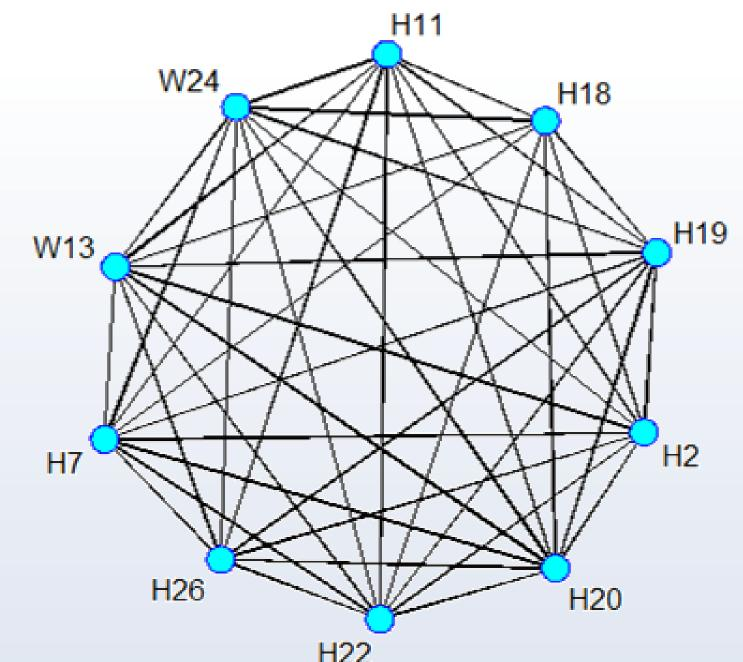
- Individuals within social groups are more related than expected by chance (Figure 2).
- The Hawai'i Island and O'ahu/Kaua'i populations are significantly different from each other (Figure 3). No other nuclear population differentiation was found among geographic groups, although sample sizes were small in both the NWHI and pelagic groups.
- Among social clusters, 20 of 44 pairwise tests indicated significant differentiation (Figure 4).

 $F_{ST} = 0.01$

Discussion

- Population structure among clusters indicates that the current social structure has been in place for long enough to affect underlying allele frequencies, suggesting a degree of reproductive isolation between clusters.
- Further differentiation may be found among clusters with greater sample sizes or more SNPs.
- Some clusters have not been isolated long enough to exhibit genetic differences.
- Socially-driven population structure Hawaiian pilot whales could indicate a greater degree of vulnerability to anthropogenic threats (Wade et al. 2012).
- Identifying social structure as a driver of population structure improves our ability to manage interactions with this species on w13

differentiation was found only between Hawai'i and



Network of pairwise comparisons

Network of gene flow between social groups

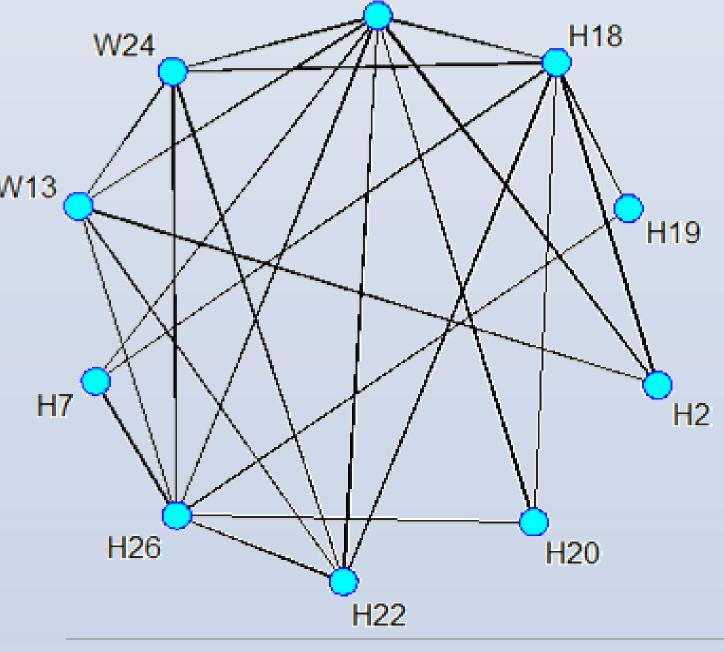
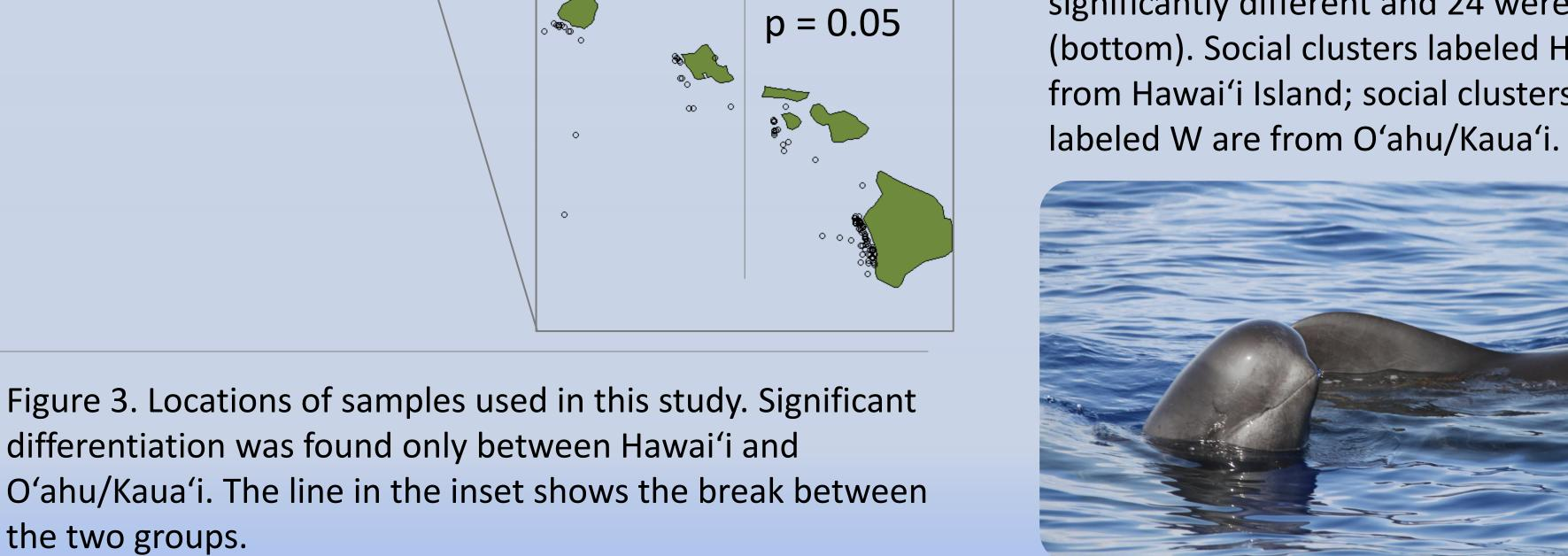
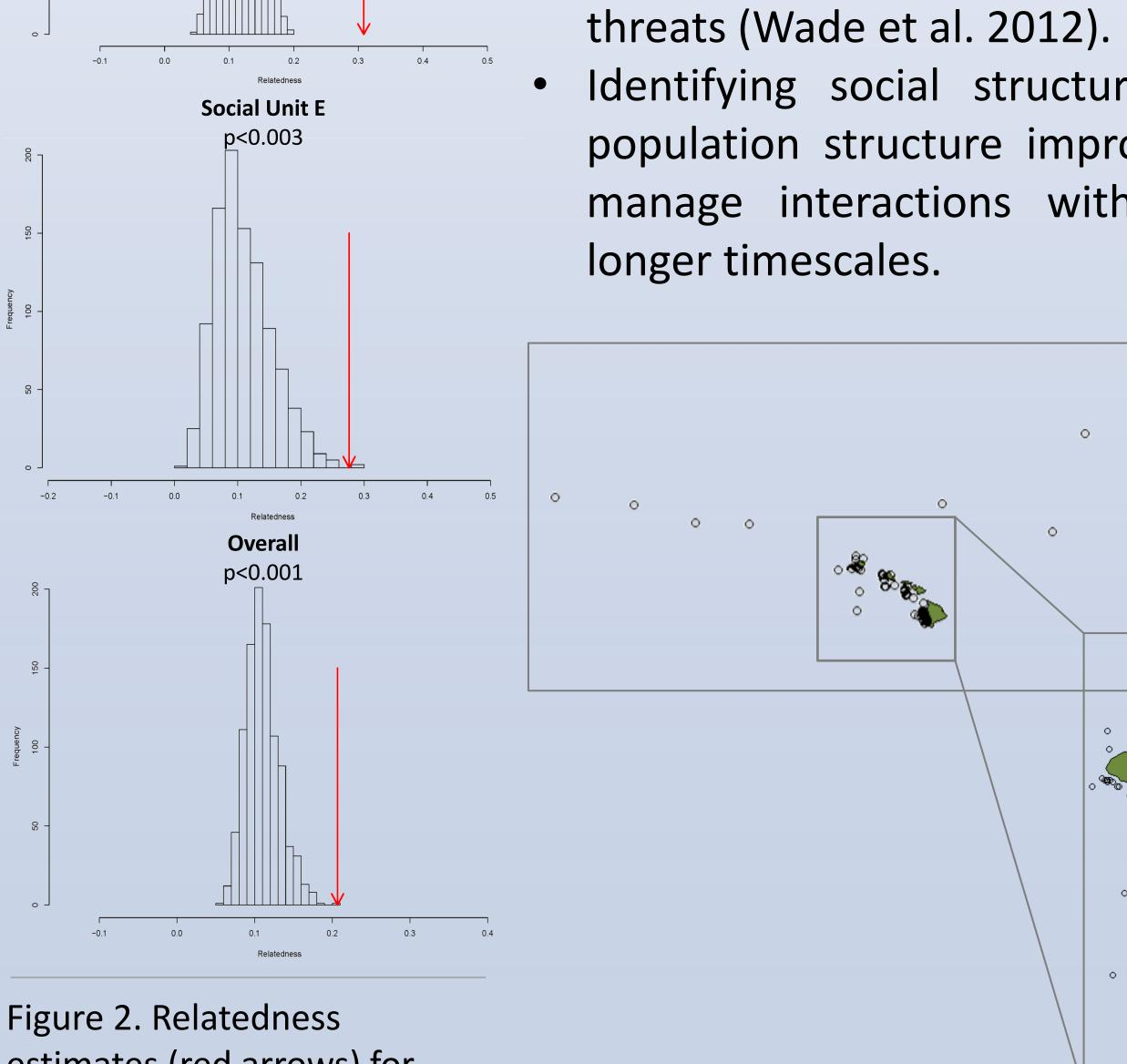


Figure 4. Of 44 pairwise tests between ten social clusters (top), 20 were significantly different and 24 were not (bottom). Social clusters labeled H are from Hawai'i Island; social clusters





the two groups.

estimates (red arrows) for four social units around Hawai'i Island, with estimates of expected relatedness for randomly organized social units.